

PRODUCT DATASHEET

40

35

30 **₹** 25

> 15 10

> > 5

0

70

Current 20



4382.00

9.5mm (.375) UP-STA Terminals

Description Receptacles for connector for tab 9.5x1.2

Wire section range 4.00-6.00 mm² (AWG 10-12)

Max. Insulator Ø

Material Natural brass 0.5 mm thickness

Max. Rated current

Wire section (mm²)	Current (A)
4.00	26
6.00	34

Note: Current carrying capacity according to wire size (IEC 760)



Note: Maximal contact resistance with minimal suitable wire size (IEC 760)

Max. Temperature 110°C

Note: According to DIN 61210 standard

Thermal derating (see graph à)

Insertion/Withdrawal

forces

Drawing

	ESCUBEDO		
1st. Insertion	≤ 50 N		
1st. Withdrawal	≤ 50 N		
10st. Withdrawal	≥ 15 N		

Application tool MN4382 Wire striping length

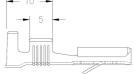
Crimping parameters &


Pull out force

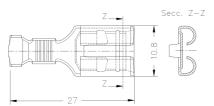
6.8 (±0.5) mm								
Wire sec (mm²		Conducto	r (±0,03)	Insulator (±0,10)	Pull-ou	ıt force		
Nominal	Real	Height (mm.)	Width (mm.)	Width (mm.)	DIN46249	Measured		
4.00	3.54	2.76	4.07	5.66	≥ 350 N	> 400 N		
6.00	5.35	2.88	4.08	5.67	≥ 500 N	> 600 N		

Note: Values only valid for the application tool specified upwards. The insulator widths are only indicative as they are dependant on the sheath thickness of the wire used.

Packaging 2500 Pieces on 300 mm. Ø x 160 mm. wide cardboard reel, 29 mm terminal chain pitch







Approvals

- RoHS Compliant

6,00 mm²

90

Ambient temperature (°C) Thermal derating curves Note: 20% security margin is applied.

100

110



Document History

Rev. Nr.	Modification	Date	Created/Revised	Approved
1	Creation	04/07/2012	D.Martinez	J.Carles/X.Menac

Disclaimer

Data obtained from Escubedo Laboratory essays, using own methodology, cablings and equipment, done in laboratory conditions and following the indicated standards, errors and omissions excepted. This document has no contractual meaning and it is publicated only for informative purposes. It can be changed without prior notice.

The end customer has the sole responsibility to check these characteristics in its environment and with its own components, manufacturing methods and equipment.

See also the full range product overview if available. For further information please visit our web site or contact us.